ZOOM-ZOOM

MAZDA MX-30 M HYBRID



- 03 Introduction
- 04 Exterior Design
- 05 Freestyle Doors
- 06 Interior Craftsmanship
- 07 Space
- 08 Performance
- 09 Technology
- 10 Safety

CONTENTS

- 11 Vision Technology
- 12 Colours
- 13 Trims & Wheels
- 14 G20e Evolve
- 15 G20e Touring
- 16 G20e Astina
- 17 Specifications

27 – Contact



DISTINCTIVELY INSPIRING

Future-forward with fresh thinking from the ground-up, First-Ever Mazda MX-30 represents a new era for Mazda and a more sustainable, inspiring future for all who experience it. Contemporary design meets effortless style, with a spacious, premium interior. Featuring the latest in Mild Hybrid technology, First-Ever Mazda MX-30 is the SUV coupe designed to take you wherever the future leads.



THE FUTURE OF DESIGN

An exciting new interpretation of Kodo design is the essence of beauty from simplicity. Clean lines, and minimalist curves create a warmth that is unmistakably Mazda. The sculpted headlamps, three-tone colour schemes and badging are just some of the touches that make First-Ever Mazda MX-30 as unique as you are.

MX-30

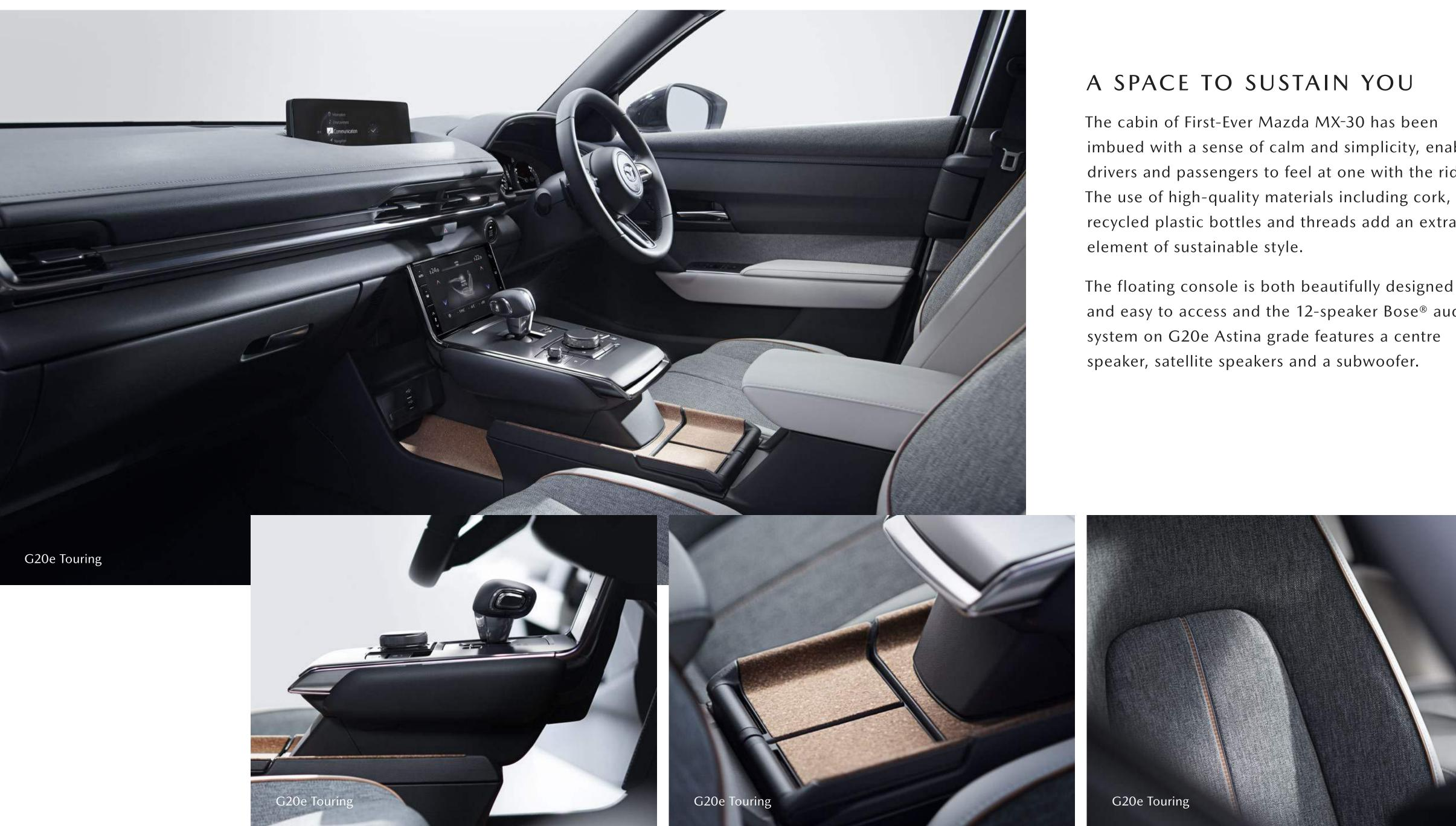




OPEN YOUR MIND


One of the most unique and exciting features of First-Ever Mazda MX-30 are the freestyle doors. A remarkable feat of engineering, these doors offer easy access to both rows and provide an individual touch that few other vehicles deliver.





imbued with a sense of calm and simplicity, enabling drivers and passengers to feel at one with the ride. The use of high-quality materials including cork, recycled plastic bottles and threads add an extra

and easy to access and the 12-speaker Bose® audio system on G20e Astina grade features a centre







ROOM TO BREATHE

From the moment you sit down in First-Ever Mazda MX-30, you'll discover an exceptional use of space that includes everything you could need without feeling cluttered. At the rear there is a generous 311[~] litres of cargo space with a sub-trunk underneath to store smaller items. With the rear seats folded down, you'll enjoy a lot more.

 \sim 311L cargo space measured with the rear seats in position and up to the tonneau cover.









PURE PERFORMANCE INNOVATION

Innovative engineering is at the heart of every First-Ever Mazda MX-30. The M Hybrid system builds on the exciting driving performance of the Skyactiv-G engine, featuring a belt-driven integrated starter generator (ISG) and a 24V lithium-ion battery. This battery captures the energy that would normally be wasted during braking, which is then used to power electrical systems & assist the engine under acceleration. Ultimately improving efficiency and resulting in a smoother driving experience.











The technology packed into First-Ever Mazda MX-30 works in perfect harmony with you and the drive. The latest in Mazda connectivity, Mazda Connect, comes standard with an 8.8" widescreen display, operated by the central commander dial. A second 7-inch touch screen displays climate control and more. AndroidTM Auto[§] and Apple CarPlay[®] as well as Satellite Navigation come as standard, as does the 7-inch TFT LCD multi-information display.

§ Please check the compatibility of your Bluetooth[®] device (particularly your mobile phone) with the specific Mazda vehicle you intend to purchase as not all devices operate correctly. Visit www.mazda.com.au/Bluetooth or consult your Mazda Dealer for further information. Apple Car Play[®] is a trademark of Apple Inc., registered in the U.S. and other countries.

TECHNOLOGY TO ENHANCE EVERY DRIVE



AN INTUITIVE EXPERIENCE

Consisting of 5 intuitive features, the Vision Technology package transforms your drive into a truly effortless one. It includes a 360° View Monitor, for superior visibility during low speed manoeuvres. Cruising and Traffic Support⁺ (CTS) assists with the accelerator, brake and steering while stuck in traffic. Driver Monitoring[†] uses infrared cameras to detect driver drowsiness and deliver an alert when needed. Front Cross Traffic Alert[†] (FCTA) checks for approaching vehicles in blind spots at T-intersections, and Front Parking Sensors help you handle parking with ease. Vision Technology is standard on G20e Astina and available to purchase on all other grades.

† Driver assist technology only and should not be used in place of skilled and safe driving practices. It is the driver's sole responsibility to monitor vehicle surroundings and conditions and comply with all applicable laws at all times.





UNIQUE COLOUR COMBINATIONS

Featuring a bold single colour, or unique three-tone combination, you can choose an exterior palette to suit your individual style.

BODY COLOURS



Polymetal Grey Metallic[^]

Arctic White

Ceramic Metallic

THREE-TONE BODY COLOURS



Soul Red Crystal Metallic[^] with black roof top and grey sides. G20e Astina model only.



Ceramic Metallic[^] with black roof top and grey sides. G20e Astina model only.



Polymetal Grey Metallic[^] with black roof top and silver sides. G20e Astina model only.

Machine Grey Metallic[^]

Jet Black Mica





INTERIOR TRIMS



G20e Evolve – Black and grey cloth



G20e Touring – Pure White Maztex with grey cloth

G20e Astina – Vintage Brown Maztex with black cloth G20e Evolve and Touring – 18-in silver alloy

SUSTAINABLE STYLE

First-Ever Mazda MX-30 is unique with its use of breathable fabrics and recycled materials offering a lower environmental impact.

WHEELS







G20e Astina – 18-in bright alloy





MAZDA G20E EVOLVE FEATURES

- 18-inch alloy wheels (silver) Seats (rear) with centre fold down >> armrest Exterior mirrors with auto folding Seats (rear) with: 60/40 split-fold function backrest Exterior mirrors with power Tilt and telescopic adjustable steering adjustment wheel Headlamps (LED) with auto on/off 8.8-inch widescreen colour display function **》** (Mazda Connect) Rear spoiler Apple[®] CarPlay and Android[™] Auto[§] Wiper (rear) with intermittent function Audio system with: AM/FM tuner, Wipers (front) 2-speed with DAB+ Digital Radio and 8 speakers rain-sensing function Bluetooth[®] (hands-free compatible)[§] 7-inch TFT LCD multi-information meter display Bluetooth[®] audio (MP3 compatible)[§] Air-conditioning (dual-zone climate Multi-function commander control >>> control) with touch-screen controls Satellite navigation **>>** Auto dimming interior rear-view USB input (iPod[®] compatible) mirror 10 Airbags: front (driver and Electric parking brake with Auto Hold passenger), side (front and rear), knee (driver), far side (driver) and curtain Leather-wrapped: gear shift knob and (front and rear) steering wheel Overhead sunglass storage box Blind Spot Monitoring (BSM)[†] Paddle shift gear control Driver Attention Alert (DAA)[†] Power windows with auto up/down **Emergency Lane Keeping with Road**

- >>> >>> >>> >>> >>> >>> >>> >>> >>> >>> >>> >>> >>>

- (all windows) Keep Assist[†]
- Seat trim: black cloth >>

POWERTRAIN

2.0 litre in-line 4 cylinder 16 valve DOHC S-VT petrol with M Hybrid and i-stop 114kW @ 6,000rpm (max. power)

§ Please check the compatibility of your Bluetooth[®] device (particularly your mobile phone) with the specific Mazda vehicle you intend to purchase as not all devices operate correctly. Visit www.mazda.com.au/Bluetooth or consult your Mazda Dealer for further information. Apple Car Play[®] is a trademark of Apple Inc., registered in the U.S. and other countries. [†] Driver assist technology only and should not be used in place of skilled and safe driving practices. It is the driver's sole responsibility to monitor vehicle surroundings and conditions and comply with all applicable laws at all times. *Fuel consumption figures are based on ADR 81/02 test results. They are useful in comparing the fuel consumption of different vehicles. They may not be the fuel consumption achieved in practice. This will depend on traffic and road conditions and how the vehicle is driven.

- Emergency Lane Keeping with Blind >>> Spot Assist[†]
- Emergency Stop Signal (ESS)[†] **>>**
- Forward Obstruction Warning (FOW)[†]
- High Beam Control (HBC)⁺
- Hill Launch Assist (HLA)⁺
- Lane Departure Warning (LDW)[†] >>>
- Lane-keep Assist System (LAS)[†] **>>**
- Mazda Radar Cruise Control (MRCC) with Stop & Go[†]
- Parking sensors (rear)[†] **>>**
- Rear Cross Traffic Alert (RCTA)⁺ >>>
- Reverse camera **》**
- Smart Brake Support Rear (SBS-R)⁺ >>>
- Smart Brake Support Rear Crossing >>> (SBS-RC)[†]
- Smart Brake Support Turn-across Traffic[†]
- Smart Brake Support (SBS)[†] **>>**
- Traffic Sign Recognition (TSR)[†]
- Tyre Pressure Monitoring System >>> (TPMS)
- Advanced keyless push-button **》** engine start

- 200Nm @ 4,000rpm **》** (max. torque)
- Fuel consumption (combined): **》** 6.4L/100km*
- Skyactiv-Drive 6-speed automatic






MAZDA G20E TOURING FEATURES – ADDITIONAL TO G20E EVOLVE

- Advanced keyless entry **》**
- Exterior mirror with auto dimming >>> function (driver side)
- **>>** memory
- >> grey cloth

POWERTRAIN

- 2.0 litre in-line 4 cylinder 16 valve DOHC S-VT petrol with M Hybrid and i-stop
- 114kW @ 6,000rpm (max. power) ×
- **>>** (max. torque)



ROLL IN STYLE superb handling.

*Fuel consumption figures are based on ADR 81/02 test results. They are useful in comparing the fuel consumption of different vehicles. They may not be the fuel consumption achieved in practice. This will depend on traffic and road conditions and how the vehicle is driven.

- Exterior mirrors with 2-position
- Seat trim: Pure white Maztex with
- Driver's seat with 10-way power **>>** adjustment including lumbar adjustment and 2-position memory
- Vanity mirrors (front) with illumination **》**

200Nm @ 4,000rpm

- Fuel consumption (combined): **》** 6.4L/100km*
- Skyactiv-Drive 6-speed automatic **》**

18-inch alloy wheels not only look dynamic, they also add to the already

KEY FREE Make every entry and exit seamless with Advanced Keyless Entry.

WHITE AND BRIGHT Pure White Maztex seats raise that feeling of crisp refinement to a whole new level.







MAZDA G20E ASTINA FEATURES – ADDITIONAL TO G20E TOURING

- 18-inch alloy wheels (bright) >>>
- Heated exterior mirrors >>>
- Glass sunroof with power tilt and slide >>>
- Heated steering wheel >>>
- Heated front seats >>>

POWERTRAIN

- 2.0 litre in-line 4 cylinder 16 valve DOHC S-VT petrol with M Hybrid and i-stop
- 114kW @ 6,000rpm (max. power)
- **>>** (max. torque)



SEE THE LIGHT A stylish, electric sunroof allows you to let more of your world in.

[†]Driver assist technology only and should not be used in place of skilled and safe driving practices. It is the driver's sole responsibility to monitor vehicle surroundings and conditions and comply with all applicable laws at all times. *Fuel consumption figures are based on ADR 81/02 test results. They are useful in comparing the fuel consumption of different vehicles. They may not be the fuel consumption achieved in practice. This will depend on traffic and road conditions and how the vehicle is driven.

- Seat trim: Vintage brown Maztex with **》** black cloth
- 360° View Monitor **》**
- Adaptive LED Headlights (ALH)[†] **》**
- Cruising & Traffic Support (CTS)⁺ **》**
- Driver monitoring[†] **》**
- Front Cross Traffic Alert (FCTA)[†] **》**
- Parking sensors (front)[†]
- Bose[®] premium audio with 12 speakers >>>

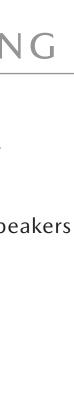
200Nm @ 4,000rpm

- Fuel consumption (combined): **》** 6.4L/100km*
- Skyactiv-Drive 6-speed automatic **》**

HIGH FIDELITY Enjoy immersive sound from all angles thanks to the high-quality Bose[®] audio system.

CREATURE COMFORT

Driver and passenger can sit back and soak up the comfort provided by the heated front seats.





Powertrain

Bore and stroke (mm)		
Compression ratio		
CO_2 emissions (g/km)*	combined	
Emissions standard		
Engine capacity (cc)		
Engine type		
Fuel consumption (I/100km)*:	combined	
	extra-urban	
	urban	
Fuel system		
Fuel tank capacity (litres)		
Gear ratio – Auto:	1st	
	2nd	
	3rd	
	4th	
	5th	
	6th	
	Reverse	
	Final drive	
Maximum power		
Maximum torque		
Recommended fuel		
Throttle control		
Transmission	Туре	
	Gear selector	

* Fuel consumption and CO₂ figures are based on ADR 81/02 test results. They are useful in comparing the fuel consumption of different vehicles. They may not be the fuel consumption and emissions achieved in practice. This will depend on traffic and road conditions and how the vehicle is driven.

e-Skyactiv G 2.0 M Hybrid	
83.5 x 91.2	
13.0 : 1	
150	
Euro stage 5	
1,998	
2.0 litre in-line 4 cylinder 16 valve DOHC S-VT petrol with M Hybrid and i-stop	
6.4	
5.7	
7.6	
Electronic direct injection	
51	
3.552	
2.022	
1.347	
1.000	
0.745	
0.599	
3.052	
4.669	
114 kW @ 6,000 rpm	
200 Nm @ 4,000 rpm	
Unleaded or E10 (91RON or higher)	
Electronic (drive-by-wire)	
Skyactiv-Drive 6-speed automatic	
Electronic (shift-by-wire)	



Model Availability		G20e Evolve	G20e Touring	G20e Astina
2.0L I4 e-Skyactiv G Petrol M Hyb	rid 6-speed Auto			
Weights and Capacities		G20e Evolve	G20e Touring	G20e Astina
Kerb weight (kg):		1,481	1,481	1,492
Towing capacity [¶] (kg):	Braked			
	Unbraked	600		
Tow-ball download maximum (kg)	80		
Vision Technology		G20e Evolve	G20e Touring	G20e Astina
360° View Monitor [†]		O^*	O^*	
Cruising & Traffic Support (CTS) [†]		O*	O^*	
Driver monitoring [†]		O^*	O^*	
Front Cross Traffic Alert (FCTA) [†]		O* •		
Front parking sensors [†]		O^*	O^*	
• = Standard, O^* = Option.		* Available as part of optional Vision Technology.		

[†]Driver assist technology only and should not be used in place of skilled and safe driving practices. It is the driver's sole responsibility to monitor vehicle surroundings and conditions and comply with all applicable laws at all times.

¶ When fitted with a Mazda genuine towing kit. Subject to State and Territory regulations.







Chassis and Powertrain Technologies	G20e Evol
Automatic transmission drive selection	•
Automatic transmission kickdown switch	•
Electric Parking Brake with Auto Hold	•
Electric power assist steering	•
Hill Launch Assist (HLA)	•
i-stop	•
Skyactiv-Body	•
Skyactiv-Chassis	•
Skyactiv-Vehicle Dynamics G-Vectoring Control Plus (GVC-Plus)	•
Paddle shift gear control	•
M Hybrid	•
Electronic gear shifter	•

 \bullet = Standard.





Chassis

Brake type:	front	
	rear	
Brake diameter (mm):	front	
	rear	
Steering type		
Suspension:	front	
	rear	
Turning circle kerb to kerb (m)		
Tyre size		
Tyre index		
Wheel size		
Wheel type		
Tyre size (spare)		
Wheel type (spare)		

Dimensions		G20e Evolv
Ground clearance laden (mm)		
Overall length (mm)		
Overall width (mm)	excluding mirrors	
	mirrors folded	
	mirrors opened	
Overall height (mm)		
Track (mm):	Front	
	Rear	
Wheelbase (mm)		

G20e Evol

ve	G20e Touring	G20e Astina
	Ventilated disc	
	Solid disc	
	295	
	265	
	Electric power assist st	eering
	MacPherson stru	t
	Torsion beam	
	11.4	
	215/55R18 -	
	95H	
	18x7.0J	
	Alloy	
	T135/80D17-	
	Temporary (stee)


ve	G20e Touring	G20e Astina
	180	
	4,395	
	1,795	
	1,848	
	2,035	
	1,545	
	1,565	
	1,565	
	2,655	





Exterior		G20e Evo
Daytime running lamps (LED)		
Door handles (body coloured)		•
Exhaust extension (chrome)		•
Front and rear bumpers (body colo	ured)	•
Green-tinted windscreen, side and	rear windows	•
Headlamps (LED)		•
Headlamps auto on/off function		•
Exterior mirrors	with 2-position memory function	—
	with auto dimming function (driver side)	—
	with auto folding function	•
	with heating function	—
	with power adjustment	•
	with reverse tilt down function	-
Power sliding and tilt glass sun-roof		-
Power windows with auto up/down (all windows)		
Rear spoiler		•
Tail-lamps (LED)		
Window demister (rear)		
Wipers (front) 2-speed with rain-sensing function		
Wiper (rear) with intermittent funct	ion	•
Standard Natavailable		

• = Standard, - = Not available.



volve



Interior		G20e Evolve
7-inch TFT LCD multi-information	meter display	
Active Driving Display		
Air-conditioning	Dual-zone climate control	
	7-inch touch screen control	
Ambient temperature display		
Centre armrest console with tray		
Critical function warning lights/ch	imes	
Cupholders		
Door bottle holders (front and rea	r)	
Electric Parking Brake with Auto He		
Glove box		
Heated steering wheel		—
Instrument panel light dimmer		
Interior illumination:	Cargo room lamp	
	Entry system with delayed fade	
	Map reading spot lamps	
Leather-wrapped:	Gear shift knob	
	Steering wheel	
Mazda Radar Cruise Control (MRC	CC) with Stop & Go ⁺	
One touch (up and down) power	windows (driver & passenger)	
Overhead sunglass storage box		
Paddle shift gear control		
Power outlet (12V DC)		
• = Standard, $-$ = Not available.		[†] Driver assist technol



[†]Driver assist technology only and should not be used in place of skilled and safe driving practices. It is the driver's sole responsibility to monitor vehicle surroundings and conditions and comply with all applicable laws at all times.

Interior		G20e Evo
Rear-view mirror	with auto dimming function	•
	frameless	_
Tachometer and electronic odometer/ tripmeter		•
Tilt and telescopic adjustable steering wheel		
Trip Computer		
Vanity mirrors (driver & passenger)		•
Vanity mirrors (driver & passenger) with illumination		_

8.8-inch widescreen colour display (Mazda Connect)		
AM/FM tuner		
Apple [®] CarPlay and Android [®] Auto [§]		
Audio system	Premium Bose [®] amplifier and speakers	
	Speakers (8)	
	Speakers (12)	
	Bluetooth [®] audio [§]	•
	USB audio input port (iPod [®] compatible)	•
Bluetooth [®] hands-free phone capability [§]		
Multi-function commander control		•
Radio	AM/FM tuner with Radio Data System (RDS) program information	•
	DAB+ digital radio	•
Satellite navigation		•
Steering wheel-mounted phone and audio controls		

• = Standard, - = Not available.

§ Please check the compatibility of your Bluetooth[®] device (particularly your mobile phone) with the specific Mazda vehicle you intend to purchase as not all devices operate correctly. Visit www.mazda.com.au/Bluetooth or consult your Mazda Dealer for further information. Apple Car Play[®] is a trademark of Apple Inc., registered in the U.S. and other countries.

G20e Evolve

G20e Evolve





Safety and Security		G20e Evolve	G20e Touring	G20e Astina
360° View Monitor		O*	O*	
Adaptive LED Headlights (ALH)		—	_	
Advanced keyless entry		—		
Advanced keyless push-button engine start				
Airbags SRS:	Front (driver and passenger)			
	Side (front and rear)			
	Curtain (front and rear)			
	Far side (driver)			
	Knee (driver)			
Anti-lock Braking System (ABS)				
Blind Spot Monitoring (BSM)				
Childproof rear door locks				
Cruising & Traffic Support [†]		O^*	O^*	
Driver Attention Alert (DAA) [†]				
Driver Monitoring [†]		O*	O^*	
Dynamic Stability Control (DSC)				
Electronic Brake-force Distribution (EBD)				
Emergency Brake Assist (EBA)				
Emergency Lane Keeping with Road Keep Assist [†]				
Emergency Lane Keeping with Blind Spot Assist [†]				
Emergency Stop Signal (ESS) [†]				
Engine immobiliser				
Forward Obstruction Warning (FOW) [†]				
Front Cross Traffic Alert (FCTA) [†]		O^*	O^*	
High Beam Control (HBC) [†]				—
Standard O* Option Natavailable				

• = Standard, O^* = Option, - = Not available.

* Available as part of optional Vision Technology.

[†]Driver assist technology only and should not be used in place of skilled and safe driving practices. It is the driver's sole responsibility to monitor vehicle surroundings and conditions and comply with all applicable laws at all times.



Safety and Security	G20e Evolve
High mount stop lamp	
Hill Launch Assist (HLA) [†]	•
ISOFIX child restraint anchor points and top tethers (2)	•
Lane-keep Assist System (LAS) ⁺	•
Left-hand-side convex (wide angle) exterior mirror	•
Parking sensors (front) [†]	O*
Parking sensors (rear) [†]	•
Rear Cross Traffic Alert (RCTA) [†]	•
Remote central locking (2 transmitters)	•
Reverse camera	•
Seat-belt warning (front and rear)	•
Seat-belts (front) with pretensioners, load-limiters and height adjustable shoulder anchorages	•
Seat-belts (rear, outboard) with pretensioners and load-limiters	•
Seat-belts 3-point lap-sash (all seats)	•
Side impact door beams	•
Smart Brake Support (SBS) with front pedestrian and cycle detection [†]	•
Smart Brake Support – Rear (SCS-R) [†]	•
Smart Brake Support – Rear Crossing (SBS-RC) ⁺	•
Smart Brake Support – Turn-across Traffic	•
Traction Control System (TCS)	•
Traffic Sign Recognition (TSR) [†]	•
Tyre Pressure Monitoring System (TPMS)	•
Whiplash-minimising front seats	•
• = Standard, O^* = Option.	* Available as part of

• = Standard, O^* = Option.

* Available as part of optional Vision Technology.
[†] Driver assist technology only and should not be used in place of skilled and safe driving practices. It is the driver's sole responsibility to monitor vehicle surroundings and conditions and comply with all applicable laws at all times.





Seats		G20e Evolve	G20e Touring	G20e Astina
Seat trim:	Black and grey cloth		—	—
	Pure white Maztex and grey cloth	—		—
	Vintage brown Maztex and black cloth	—	—	
Front seats with:	10-way power adjustment (driver)	—		
	2-position memory function	—		
	Adjustable head restraints			
	Heating function	—	—	
	Height adjustment (driver)			
	Height adjustment (passenger)			
	Lumbar adjustment (driver)	_		
	Rake and slide adjustment			
	Seat back pocket (passenger)			
Rear seats with:	60/40 split fold backrest			
	Adjustable head restraints			
	Centre fold down armrest			

• = Standard, - = Not available.






For further information, visit mazda.com.au or Freecall 1800 034 411

All care is taken to ensure the accuracy of this brochure and availability of vehicles and features at the time of publication, however, to the extent permitted by law, Mazda Australia Pty Ltd will not be liable for any loss suffered or incurred by a purchaser or prospective purchaser if the content is inaccurate or not up to date, or if it withdraws any vehicles or features referred to in the brochure from the market. Specifications, features and model availability may vary from state to state and may change without notice. Please refer to mazda.com.au or consult your Mazda Dealer prior

or if it withdraws any vehicles or features referred to in the brochure from the market. Specifications, features and model availability may vary from state to state and may change without notice. Please refer to mazda.com.au or consult your Mazda Dealer prior to placing an order to ascertain current information on model availability, specifications, options, features and prices. Mazda Australia Pty Ltd ABN 78 004 690 804. 211A Wellington Road, Mulgrave, Victoria 3170. iPod is a trademark of Apple Inc., registered in the US and other countries. Due to the nature of the reproduction process, colours may vary from those shown in this brochure. Ask your Dealer to show you a product sample. Published March 2021. MAZ14702



ZOOM-ZOOM

MX - 30ACCESSORIES





MAKE YOUR MAZDA EVEN MORE REWARDING

Mazda MX-30 is an already amazing drive. With Mazda Genuine Accessories, that experience can be even better. Now you can add individuality while protecting your investment. They also add superb design, quality, and safety, along with the confidence of a Mazda warranty. Mazda Genuine Accessories let you add even more Zoom-Zoom.



BONNET PROTECTOR

Keep your car safe from damage caused by stones and other debris. Coming soon.



HEADLIGHT PROTECTOR

The perfect way to protect your MX-30's headlights from any damage caused by dirt, stones and other flying road debris. Coming soon.



ROOF RACKS

Mazda Genuine Roof Racks are strong, light and aerodynamic, making them the perfect way to safely and securely carry loads up to 75kg.



UNIVERSAL CARRIER

Nothing gets left behind on your next adventure with the sleek universal carrier. Designed to hold up to six sets of skis, four snowboards or multiple fishing rods.



BIKE RACK (WHEEL ON)

Bring your other set of wheels along, without having to remove one.





CARGO TRAY

This tailor fitted, non-slip tray shields your luggage bay from dirt, scratches and liquids. Coming soon.



CARGO ORGANISER BOX

Stops items from sliding around in the luggage area. The cargo box features movable internal dividers, detachable lids, and a securable base.



BOOT LIP PROTECTOR

During loading and unloading, your rear bumper and boot lip will be safe from scratches and scuffs.



ILLUMINATED SCUFF PLATES

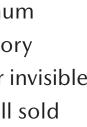
Keep entry scuffs and scratches off your door sills with these durable and stylish illuminated plates.



TOW BAR

800kg braked-towing capacity, with 80kg maximum tow ball download limit (subject to State or Territory regulations). Detachable tongue kit makes tow bar invisible once tow ball is removed. Coming soon. (Tow ball sold separately).







MUD GUARDS (FRONT) Keep bodywork free of mud and road grime.



MUD GUARDS (REAR) Keep the rear of your vehicle clean.



SPORTS PEDALS

Enhance the stylish design of your MX-30's interior with these striking, easy-grip alloy pedal covers.



FLOOR MATS

Protect your carpet with these high-quality, tailor-made branded floor mats which feature noise absorption material, making your drive even more peaceful. (Set of four)



WEATHER SHIELD

Now you can leave your windows slightly open, even while it's raining, thanks to this handy shield designed to keep the fresh air in and wet out.

COLOURED KEY SHELL

The ultimate protection, tailored to your style in Gold, Aluminium or a Carbon Fibre finish.





ALSO AVAILABLE

Audio retractable USB cable Chrome tow ball cover Kayak holder Mazda retractable audio cable Retractable USB to Type C cable

For further information, visit mazda.com.au or Freecall 1800 034 411

See the full range of Mazda Genuine Accessories at mazda.com.au

All care is taken to ensure the accuracy of this brochure and availability of items at the time of publication, however, to the extent permitted by law, Mazda Australia Pty Ltd will not be liable for any loss suffered or incurred by a purchaser or prospective purchaser if the content is inaccurate or not up to date, or if it withdraws any products in the brochure from the market. Sports and other equipment shown are for illustrative purposes only and do not come standard with the vehicle, or as Mazda Genuine Accessories. Specifications, features and availability may vary from State to State and may change without notice. Please refer to mazda.com.au or consult your Mazda Dealer prior to placing an order to ascertain current information on availability, specifications, features and prices. Mazda Australia Pty Ltd ABN 78 004 690 804, 211A Wellington Road, Mulgrave, Victoria 3170. All Mazda Genuine Accessories fitted at the point of sale of a new Mazda passenger vehicle are covered under the Mazda 5 year/unlimited kilometre warranty. Mazda Genuine Accessories fitted after the sale of a new Mazda vehicle are covered by the Mazda 2 year or 40,000 kilometre warranty (whichever should occur first). New 5 year unlimited kilometre warranty available on all brand new vehicles purchased from 1 August 2018. For full terms and conditions please visit https://www.mazda.com.au/owners/warranty/ Consult your Mazda Dealer for further information. Published March 2021. MAZ14681